







Products not shown to scale

A BRAND YOU CAN TRUST

CONTENTS

PRODUCT LINEUP TYPES OF GENERATORS..... DETERMINE THE WATTAGE YOU N

WHY POLARIS, THE POLARIS ADVANTAGE

Our vision is to fuel the passion of riders, workers, and outdoor enthusiasts around the world by delivering innovative, high-quality products and services.

At Polaris Power, we stand behind our product and happily offer a 3 year limited warranty to the original owner against manufacturing defects in materials and workmanship.



TESTED & TRUSTED

Polaris Power products have gone through 4,500 hours of validation and extensive certification processes to ensure that customers can utilize our products with 100% confidence.

We put all of our generators through extreme testing in all conditions and climates, including:

- 6,000+ running hours in temps -30°F to 110°F
- Noise level testing
- Fuel consumption at different loads

READ, UNDERSTAND AND FOLLOW YOUR OWNER'S MANUAL. Never operate a generator indoors. Generator exhaust contains carbon monoxide vapors and exposure can result in severe injury or death. Gasoline is highly flammable and explosive under worhondling



BACKED BY A

/ARRANTY

INTRODUCING THE POLARIS POWER PRESSURE WASHER 3700

NEW **PRESSURE WASHER 3700** 2830573

- 3700 psi at 2.5 gpm
- Simpson pro-axial cam pump
- CRX 4-stroke 225cc OHV engine
- Low oil shut-down system
- 10" pneumatic tires

- Heavy-duty steel engine plate
- •1.25" tubular construction
 - Professional spray gun
 - 35' Morflex® hose
 - Thermal relief valve

4	SPECIFICATIONS	
6	PARTS & SERVICE	
EED6	ACCESSORIES	10





- · Designed to be highly flexible and kink resistant
- This 50' cold water hose is equipped with standard M22
- threaded connections, a dual o-ring and polyurethane outer jacket that is non-marring and abrasion-resistant for improved durability

/ NEW

BS

TURBO NOZZLE 2830579



- 3700 psi .25" QC turbo nozzle delivers a strong jet of oscillating water that cleans faster than standard nozzles
- Made for reliability and durability, this nozzle is easy to use and great at cleaning hard to remove dirt and debris

WHICH GENERATOR IS RIGHT FOR YOU?



You need a generator for every day,

industrial use applications, and often rely

on it to get the job done.

PLAYER

You engage in recreational outdoor activities such as camping, ice fishing, and hiking and need a reliable, lightweight and quiet generator.



You need a high-powered generator for the occasional, or emergency use that can power an entire home or support large jobs or events.

	WORKER	PLAYER	SAVE-THE-DAYER
FREQUENCY OF USE	High	Medium	Low
WEIGHT TOLERANCE	Medium	Low	High
NOISE LEVEL TOLERANCE	Medium - High	Low	High
PRICE POINT	Medium	Low	High
POWER LEVEL	Medium	Low	High
RECOMMENDATION	P2500iEBT, P3200iE, P5500 or P6500	P2000i, P2500iEBT or P3200iE	P5500 or P6500

PRODUCT LINEUP

P2000i **Inverter Generator**

2830532

POLARIS







Extension Cord Management

NEW **P2500iEBT Inverter Generator**

2830537





Off-Grid Camping



Polaris Mobile/App Compatible for Digital Gauge Readings and Remote Start Features



P3200iE

Inverter Generator

2830533

DIY RV'ing

One Room Remodeling Backup



Key Fob Remote Start

INTRODUCING THE NEW POLARIS MOBILE APP

COMPATIBLE WITH THE P2500iEBT

- Start & Stop Generator
- Monitor Fuel Level (with Low Fuel Warning), Output Percentage, Total Hours, **Power Output**
- Monitor Total Run Time Remaining, AC Wattage, AC Voltage, Engine RPM & Engine Temperature
- Access Service & Owners Manual

P5500 Open Frame Generator 2830534

P6500 2830535







Open Frame Generator







Electric Start





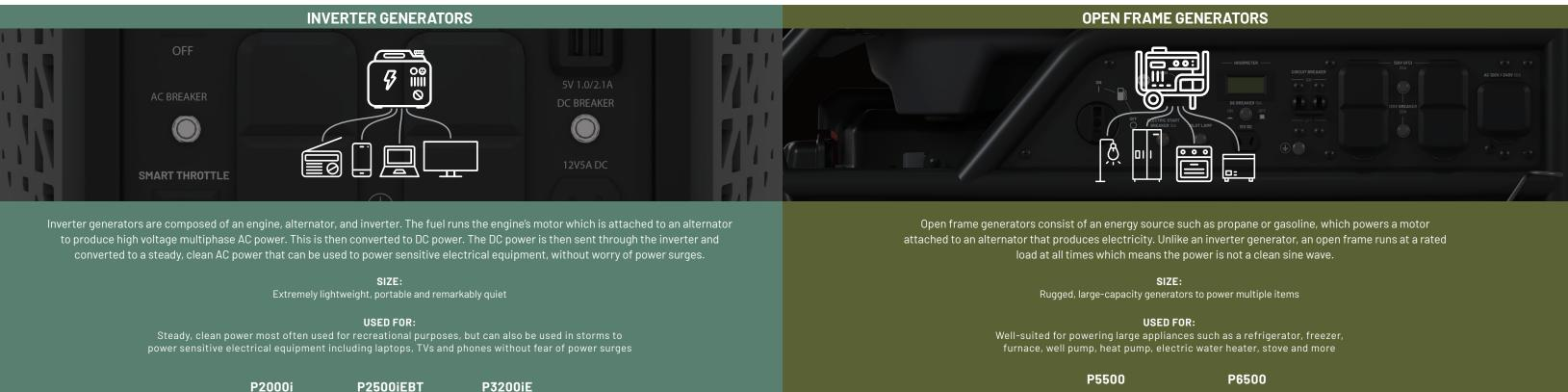
WARRANTY



TYPES OF GENERATORS

FIND THE RIGHT GENERATOR FOR YOU POLARISPOWER.COM/EN-US/HELP-ME-CHOOSE

There are two types of generators, Inverter and Open Frame. Consider how you plan to use your generator to help decide which is right for you.





WORKER

TOOL OR APPLIANCE

Airless Sprayer - 1/3 HP

Electric Drill - 3/8", 4 Amps

Electric Drill - 1/2", 5.4 Amps

Table Saw/Radial Arm Saw - 10"

Reciprocating Saw

Circular Saw - 7-1/4"

Air Compressor - 1/4 HP

Air Compressor - 1 HP

Hammer Drill

Miter Saw - 10"

Welder

Belt Sander

Quartz Halogen Work Light, 300W



RUNNING

WATTS

300

600

960

440

600

1000

1400

1800

2000

2000

1200

970

1600

2400

1600

4500







PLAYER

SAVE-	THE_	.ΠΛν	ED
JAVL		DAI	

TOOL OR APPLIANCE	RUNNING WATTS	STARTING WATTS	TOOL OR APPLIANCE
Essentials			Laundry Room
Light Bulb - 60W	60	0	Iron
Refrigerator/Freezer	700	2200	Washing Machine
Sump Pump - 1/3 HP	800	1300-2900	Clothes Dryer - Electr
Sump Pump - 1/2 HP	1050	2150-4100	Clothes Dryer - Gas
Water Well Pump - 1/3 HP	1000	2200	Kitchen
Electric Water Heater	4000	0	Microwave Oven
Heating/Cooling			Refrigerator
Space Heater	1800	0	Oven
Humidifier - 13 Gal	175	0	Blender
Furnace Fan Blower - 1/3 HP	700	2350	Coffee Maker
Furnace Fan Blower - 1/2 HP	800	1400	Electric Stove - 8" Eler
Window AC - 10,000 BTU	1200	3600	Dishwasher - Hot/Dry
Central AC - 10,000 BTU	1500	4500	Food Processor
Heat Pump	4700	4500	Toaster

DETERMINE THE WATTAGE YOU NEED

Identify all the items you would like to power at the same time and determine the total running watts and starting watts.

HOW TO FIND WATTAGE

Watt = Amp x Volt

EXAMPLE 3 Amps x 110 Volts = 330 Watts

STARTING WATTS	TOOL OR APPLIANCE	RUNNING WATTS	STARTING WATTS
0	Electric Grill	1650	0
1200	AM/FM Radio	100	0
960	Box Fan - 20″	200	0
600	Outdoor Lighting String	250	0
900	Cell Phone Charger	25	0
3000	Inflator Pump	50	150
2300	Hot Plate	2500	2500
1800	Plasma TV - 42″	220	220
2000	Laptop	250	250
2500			
2/.00			



E	RUNNING WATTS	STARTING WATTS
	1200	0
	1150	2250
ric	5400	1350
	700	1800
	1000	1400
	400-800	2200
	60	7500
	300	900
	1000	0
ement	2100	0
у	1500	1500
	400	0
	850	0

TOOL OR APPLIANCE	RUNNING WATTS	STARTING WATTS
Family Room		
DVD Player	100	0
Gaming System	40	0
Electric Fire Place	1500	1500
Stereo Receiver	450	0
Other		
Security System	500	0
Garage Door Opener - 1/2 HP	875	2350
Curling Iron	1500	0
Hair Drver - 1250W	1250	0

SPECIFICATIONS

	A Refer

	P2000i	P2500iEBT	P3200iE	P5500	P6500
ТҮРЕ		INVERTER GENERATOR		OPEN FRAME	GENERATOR
PART NUMBER	2830532	2880537	2830533	2830534	2830535
RATED AC OUTPUT (KW)	1600	2000	2800	5000	6000
MAXIMUM AC OUTPUT (KW)	2000	2500	3200	5500	6500
DC OUTPUT WITH CIRCUIT BREAKER	12V-5A	98	12V-5A	12V-5A	12V-5A
DISPLACEMENT (CC)	79	NA	208	389	420
AC OUTPUT VOLTAGE (V)	120	120	120	120	120
or FREQUENCY (HZ)	60	60	60	60	60
DRY WEIGHT (LBS)	53	57	95	217	225
DRY WEIGHT (LBS) PRODUCT DIMENSIONS (L x W x H) ENGINE TYPE	23.6" x 16.6" x 19.2"	23.6" x 16.6" x 19.2"	25.2" x 19.3" x 19.7"	31.9" x 24" x 25.4"	31.9" x 24" x 25.4"
			4-STROKE, AIR-COOLED, SINGLE CYLIND	ER	
FUEL TYPE / OIL TYPE			US 87 UNLEADED GAS / SAE 5W-30		
STARTING SYSTEM	RECOIL STARTER	RECOIL AND ELECTRIC STARTER	RECOIL AND ELECTRIC STARTER	RECOIL AND ELECTRIC STARTER	RECOIL AND ELECTRIC STARTER
NOISE LEVEL AT 25% LOAD (DBA)	62	65	67	75	75
NOISE LEVEL AT 100% LOAD (DBA)	66	72	72	5	5
NOISE LEVEL COMPARISONS	NORMAL CONVERSATION OR AC	WASHING MACHINE OR DISHWASHER	WASHING MACHINE OR DISHWASHER	BUSY RESTAURANT	BUSY RESTAURANT
RUN TIME AT 25% LOAD (HRS)	7.6	8	10.1	NA	NA
RUN TIME AT 100% LOAD (HRS)	3.5	4	3.9	NA	NA
OPERATING TEMPERATURE (°F)	-30°F TO 110°F	-30°F TO 110°F	-30°F TO 110°F	-30°F TO 110°F	-30°F TO 110°F
HANDLES/LIFT POINT	SINGLE & DOUBLE HANDLE DESIGN	SINGLE & DOUBLE HANDLE DESIGN	SINGLE & DOUBLE HANDLE DESIGN	SINGLE POINT LIFT	SINGLE POINT LIFT
FUEL GAUGE/INDICATOR		Х	Х	Х	х
HOUR METER FOR ENGINE	х	Х	Х	X	x
SIMPLIFIED SHUT OFF & FUEL SHUT OFF VALVE	х	Х	Х	Х	х
EXTENSION CORD MANAGEMENT	x	Х	Х	Х	Х
ACTORY INSTALLED COLD WEATHER KIT	х	Х	Х	Х	х
WEATHER COVERS FOR OUTLETS	Х	X	X	X	х
A PARALLEL CAPABLE (KIT SOLD SEPARATELY)	Х	Х	Х		
KEY FOB REMOTE START & INTEGRATED WHEELS			X		
MULTI-FUNCTIONAL DIGITAL DISPLAY	X	X	X		
ILLUMINATED CONTROL PANEL & FUEL GAUGE	X	X	X		
RUBBER ISOLATING FEET & EASY ACCESS OIL DRAIN	X	X	X		
DC CHARGING CORD INCLUDED	X		X		
3 YEAR WARRANTY	X	X	X	Х	X
120V GFCI/AC OUTLET	4	2 NON-GFCI	2	4	4
240V AC OUTLET			-	1	1
USB	2	2	2	•	
DC RECEPTACLES	1	L	1		
a AC RECEPTACLES	4	2	3	2	2
PARALLEL OUTLET	X	X	X	2	-
USB DC RECEPTACLES AC RECEPTACLES PARALLEL OUTLET ELECTRONIC AC OVERLOAD CIRCUIT BREAKER LOW OIL WARNING & AUTOMATIC SHUT DOWN AC AND DC SIMULTANEOUS USAGE SMART THROTTLE & FUEL ON/OFF VALVE	x	X	X	x	X
LOW OIL WARNING & AUTOMATIC SHUT DOWN	x	x	X	X	x
	x	x	X	x	
	1			Ă	X
	X	X	X	v	v
GROUND STUD	X	X	X	X	X
СНОКЕ	MANUAL	MANUAL & ELECTRIC	ELECTRIC	MANUAL	MANUAL

INVERTER GENERATORS





Smart Throttle

Extension Cord Management



Multiple Handle Design Illuminated Control Panel



USB



Multi-Functional Digital Display



Parallel Capable

OPEN FRAME GENERATORS



Extension Cord Management



Electric Start



Fuel Gauge



Rough Terrain Wheel

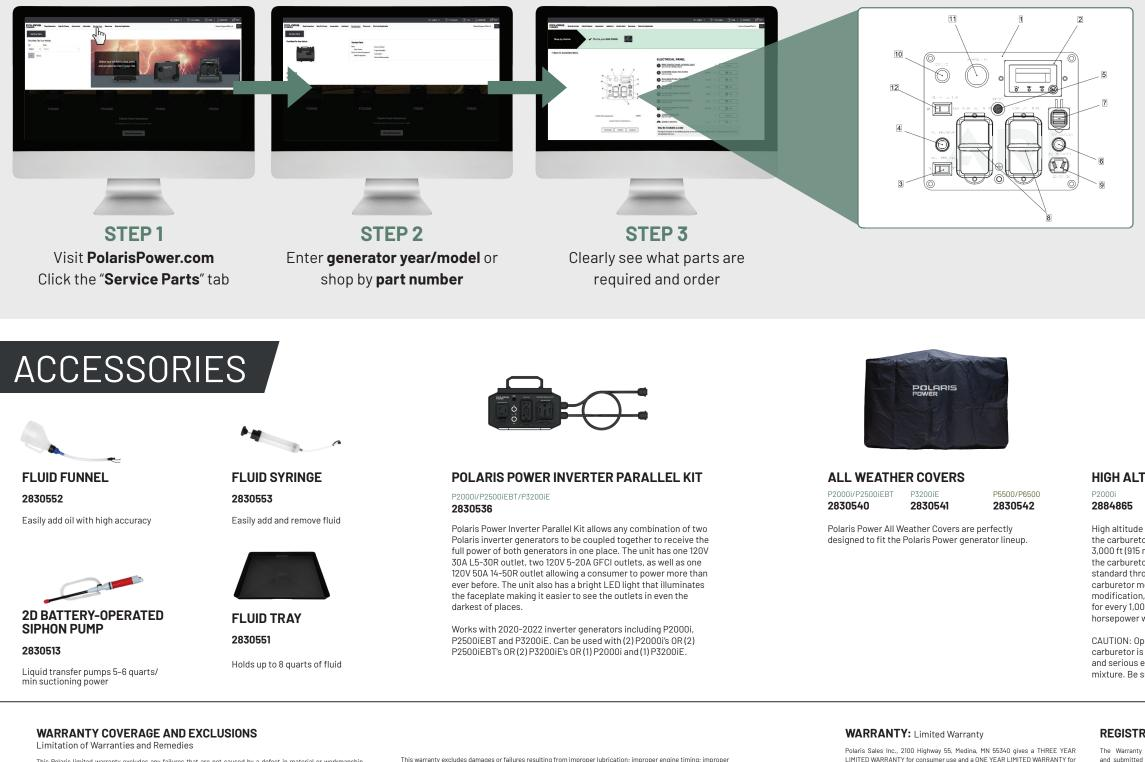
BACKED BY A



PARTS & SERVICE

CHECK OUT OUR ONLINE PARTS FINDER

FOR EASY PARTS LOOK-UP, IDENTIFICATION, ASSEMBLY VIEWS & MORE!



This Polaris limited warranty excludes any failures that are not caused by a defect in material or workmanship. This warranty does not cover claims of defective design. This warranty also does not cover accidental damage normal wear and tear, abuse or improper handling. This warranty also does not cover any unit that has been altered structurally, modified, neglected, improperly maintained, or used for purposes other than for which it was designed

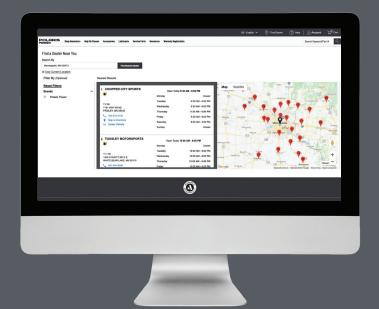
POLARISPOWER.COM

fuel; surface imperfections caused by external stress, heat, cold or contamination; operator error abuse; improper component alignment, tension, adjustment or altitude compensation; failure due to snow, water, dirt or other foreign substance ingestion/contamination: improper maintenance; modified components; use of aftermarket components resulting in failure; unauthorized repairs; repairs made after the warranty period expires or by an unauthorized repair center. This warranty will not apply to any product which has been damaged by abuse, accident, fire or any other casualty not determined to be a defect or materials of workmanship.

LIMITED WARRANTY for consumer use and a ONE YEAR LIMITED WARRANTY for commercial use on all components of your Polaris generator or pressure washer against defects in material workmanship. This warranty covers parts and labo charges for repair or replacement of defective parts and begins on the date of purchase.

This warranty is transferable to another owner during the warranty period through a Polaris dealer, but any such transfer will not extend the original term of the warranty.

REGISTRATION



FIND A DEALER NEAR YOU: WWW.POLARISPOWER.COM/EN-US/DEALER-LOCATOR





HIGH ALTITUDE MODIFICATION KITS P2500iFBT P3200iF

2889340

2884866

P5500/P6500 2884867

High altitude operation can be improved by specific modifications to the carburetor. If always operating the generator at altitudes above 3,000 ft (915 m), have an authorized Polaris servicing dealer perform the carburetor modification. The engine will meet each emission standard throughout its life when operated at high altitude with the carburetor modifications for high altitude operation. With the carburetor modification, engine horsepower will decrease by approximately 3.5% for every 1,000 ft (300 m) increase in altitude. The effect of altitude on horsepower will be greater if no carburetor modification are made.

CAUTION: Operation of the generator at an altitude lower than the carburetor is rated for may result in reduced performance, overheating, and serious engine damage caused by an excessively lean air/fuel mixture. Be sure to have any modification reversed at lower altitudes.



POLARIS POWER SMALL ENGINE OIL

1 Quart 2879383

4-Cycle Engine Oil. Synthetic Blend-5W-30. Polaris Engineering tested and approved. Specifically formulated for Polaris Power. Corrosion inhibiters protect against rust and oxidation during long-term storage. Easy starting in extreme cold environments. Product contains 1 U.S. Quart of oil.

The Warranty Registration Form must be completed by the purchaser and submitted to Polaris within ten days of purchase. Upon receipt of this registration, Polaris will record the registration information for warranty. No verification of registration will be sent to the purchaser. Registration cards can be found in the original box of the product and can be mailed into Polaris at the address listed on the card, or completed at www.polarispower.com/warranty NO WARRANTY COVERAGE WILL BE ALLOWED UNLESS YOUR GENERATOR OR PRESSURE WASHER IS REGISTERED WITH POLARIS.

CONTACT INFORMATION

If you have any questions regarding your warranty rights and responsibilities please contact Polaris Customer Assistance at 1-800-POLARIS (1-800-765-2747). If your questions regard the emissions warranty in California, you may also contact the California Air Resources Board at 9528 Telstar Avenue, El Monte, CA 91731.

United States and Canada: 1-800-POLARIS (1-800-765-2747) French Canadian: 1-800-268-6334

THE POWER TO EMPOWER

At Polaris Power, we are committed to powering more. We proudly donate 3% of our profits by providing portable power to areas affected by natural disasters and the organizations providing relief in North America.

DESLARIS



1-800-SAL-ARM HelpSalvationArmon

POLARISPOWER.COM

Read, understand and follow your owner's manual. Never operate a generator or pressure washer indoors. Exhaust contains carbon monoxide vapors and exposure can result in severe injury or death. Gasoline is highly flammable and explosive under certain conditions. Always use extreme care whenever handling gasoline.



Unless noted, trademarks are the property of Polaris Industries Inc. Morflex" is a registered trademark of FNA Group, Inc. Fitment and availability are subject to change at any moment. Copyright © 2022 Polaris Industries Inc. All rights reserved.

MY23 POLARIS POWER • 9959036